THE HAZELWOOD

MODEL 1046

SINGLE FAMILY HOME 5 BEDROOMS 2.5 BATHROOMS ELEVATION A 2607 SQ. FT. ELEVATION B 2576 SQ. FT.







THE HAZELWOOD

SINGLE FAMILY HOME 5 BEDROOMS 2.5 BATHROOMS ELEVATION A 2607 SQ. FT. ELEVATION B 2576 SQ. FT.

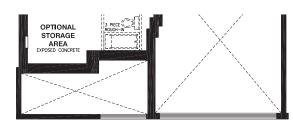


OPTIONAL
RECREATIONAL
ROOM
33'-5' x 15'-0'
CARPET

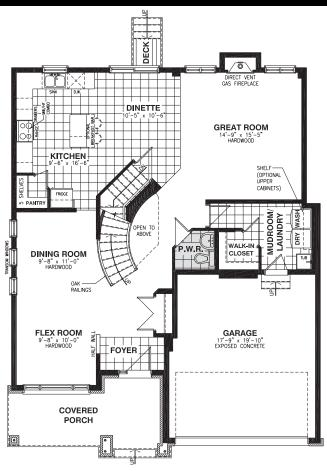
MECHANICAL
/ STORAGE
AREA
EXPOSED CONCRETE

MODEL 1046

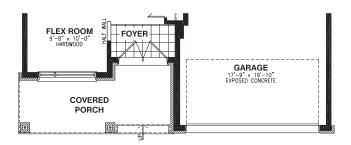
BASEMENT FLOOR - ELEVATION A



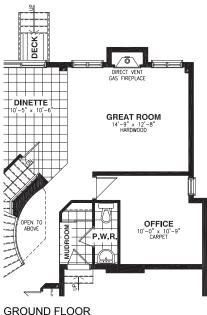
BASEMENT FLOOR - ELEVATION B



GROUND FLOOR - ELEVATION A



GROUND FLOOR - ELEVATION B



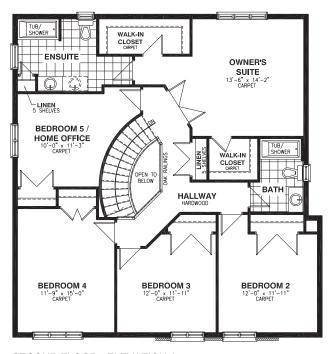
GROUND FLOOR OPTIONAL OFFICE



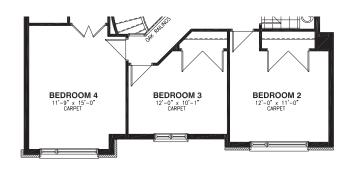
5PC ENSUITE UPGRADE



SECOND FLOOR OPTIONAL LAUNDRY



SECOND FLOOR - ELEVATION A



SECOND FLOOR - ELEVATION B